

Taiwan Semiconductor Nullifies ASML Fears

Wednesday's <u>Commentary</u> discussed the shockingly weak booking numbers from ASML. Given that ASML is a large manufacturer of chip-making machines, we asked: "If the chip industry is facing insatiable demand, why such a stunning decline in the need for chip-making equipment?" ASML earnings introduced concern amongst semiconductor sector investors, leading many semi-stocks to decline decently. Taiwan Semiconductor's (TSM) earnings released yesterday morning will help investors forget about ASML.

Taiwan Semiconductor is the primary chip maker for Nvidia and Apple. In their optimistic earnings call, they reported that net income handily beat expectations. Moreover, they hiked their outlook for revenues. Equally important, they confirmed that the demand for AI chips remains incredibly strong. The CEO quotes a "key" customer claiming that demand for AI chips is "insane." The CEO supported his commentary by declaring, "We get the deepest and widest look of anyone in this industry." AMD earnings on October 29th, and ultimately Nvidia in later November, will help us further appreciate if the demand for AI chips remains off the charts. But for now, we put much more stock in Taiwan Semiconductor's earnings than ASML's. The graph below shows Taiwan Semiconductor is up over 80% this year while ASML is down about 10%.



What To Watch Today

Earnings

Time	Symbol	Company Name	Market Cap ▼	Fiscal Quarter Ending	Consensus EPS* Forecast	# of Ests	Last Year's Report Date	Last year's EPS*
\Phi	PG	Procter & Gamble Company (The)	\$405,791,309,139	Sep/2024	\$1.90	13	10/18/2023	\$1.83
\Phi	AXP	American Express Company	\$200,249,594,417	Sep/2024	\$3.27	10	10/20/2023	\$3.30
\ODE	SLB	Schlumberger N.V.	\$62,018,664,882	Sep/2024	\$0.88	12	10/20/2023	\$0.78
•	FITB	Fifth Third Bancorp	\$30,442,349,166	Sep/2024	\$0.82	10	10/19/2023	\$0.92
•	RF	Regions Financial Corporation	\$21,944,694,574	Sep/2024	\$0.53	9	10/20/2023	\$0.49
\Phi	ALLY	Ally Financial Inc.	\$10,949,907,510	Sep/2024	\$0.57	9	10/18/2023	\$0.83
\ODE	CMA	Comerica Incorporated	\$8,267,987,918	Sep/2024	\$1.18	9	10/20/2023	\$1.84
\ODE	ALV	Autoliv, Inc.	\$7,434,604,639	Sep/2024	\$2	2	10/20/2023	\$1.66
\Phi	SFNC	Simmons First National Corporation	\$2,925,336,296	Sep/2024	\$0.33	3	10/24/2023	\$0.39
Θ	RBCAA	Republic Bancorp, Inc.	\$1,305,969,840	Sep/2024		1	N/A	\$1.10
Θ	MCBS	MetroCity Bankshares, Inc.	\$803,275,056	Sep/2024		1	N/A	\$0.45
Θ	WRLD	World Acceptance Corporation	\$696,111,702	Sep/2024	\$1.99	1	10/20/2023	\$2.71
Θ	VABK	Virginia National Bankshares Corporation	\$220,475,937	Sep/2024		1	N/A	\$0.86
Θ	ATLO	Ames National Corporation	\$168,063,601	Sep/2024		1	N/A	\$0.33
\ODE	ACU	Acme United Corporation.	\$164,241,238	Sep/2024	\$0.73	1	10/23/2023	\$0.58
Θ	ATLX	Atlas Lithium Corporation	\$118,795,879	Sep/2024	(\$0.56)	1	10/20/2023	(\$1.09)
Θ	ALRN	Aileron Therapeutics, Inc.	\$80,163,456	Sep/2024	(\$0.25)	1	10/13/2023	(\$0.40)

Economy

Friday October 1	8 2024		Actual	Previous	Consensus	Forecast		
07:30 AM	■ US	Building Permits Prel SEP		1.470M	1.46M	1.46M	ad	
07:30 AM	S US ■	Building Permits MoM Prel SEP		4.6%		-0.1%	200	ŵ
07:30 AM	■ US	Housing Starts SEP		1.356M	1.35M	1.38M	n.l	ŵ
07:30 AM	s US	Housing Starts MoM SEP		9.6%		1.8%	4-4	ŵ
08:30 AM	S US ■	Fed Bostic Speech						
09:00 AM	■ US	Fed Kashkari Speech						
11:10 AM	■ US	Fed Waller Speech						
11:30 AM	■ US	Fed Bostic Speech						
12:00 PM	■ US	Baker Hughes Oil Rig Count OCT/18		481			line.	ŵ
12:00 PM	■ US	Baker Hughes Total Rigs Count OCT/18		586			II.	Ü

Market Trading Update

<u>Yesterday, we discussed</u> the issue of seasonal buy signals and market risk, which can exist simultaneously. As we head into the busiest week for earnings, the market continues to hold above the rising trend line from the August lows. While on a "buy signal" currently, that signal is occurring very high, which likely limits any near-term upside. Notably, momentum indicators are also negatively diverging, suggesting some price weakness.

While there continues to be no momentary reason to be overly bearish, the risk/reward balance currently does not favor adding new equity exposure to portfolios. The good news is that any corrective action heading into the election is likely limited and will provide a better entry point for investors.



My big concern continues to be the outcome of the election. The markets will likely rally strongly into December if it is a clean election with a clear winner and a divided Congress. However, if the election is contested and drags out until December, that may be a different story.

Speaking of the election, this fits into the "awkward" category:

"In January 2025, Vice-President Kamala Harris will be in charge of certifying the election. In other words, if Donald Trump wins, the person he was running against will be in charge of certifying his victory. This is a major defect in our system, and it could potentially set the stage for widespread chaos if things do not go smoothly." - Most Important News Blog

As I said, it's awkward and could provide the catalyst for volatility.

For now, continue to manage risk accordingly.



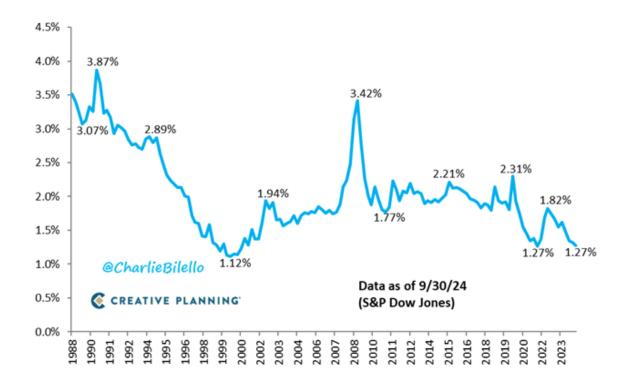
S&P 500 Dividend and Earnings Yields Are Rich

The first graph below, courtesy of Charlie Bilello, shows that the dividend yield on the S&P 500 is at its lowest level since 1999. There are several reasons for this. First, valuations are high, so investors willingly sacrifice dividend yield for the promise of price growth. Second, many companies sacrifice dividends and buy back their stock instead, which promotes price returns over dividend returns.

The second graph, courtesy of Bloomberg, shows that investors are paying high relative valuations. The earnings yield on the S&P 500 (earnings/price) is now below that offered by a risk-free 10-year UST. Again, one has to go back about 25 years for a similar situation.

Neither graph portends an immediate re-valuation of stock prices, but they should alert investors to a possible drawdown to normalize valuations.

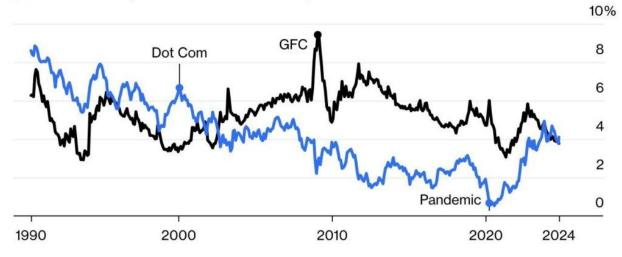
S&P 500 Dividend Yield (TTM Dividends, Q4 1988 - Q3 2024)



A Market Tipping Point

For the first time in 22 years, bonds are yielding more than stocks

10-Year Treasury Yield S&P 500 Earnings Yield



Source: Bloomberg

New Home Inventory is Rising

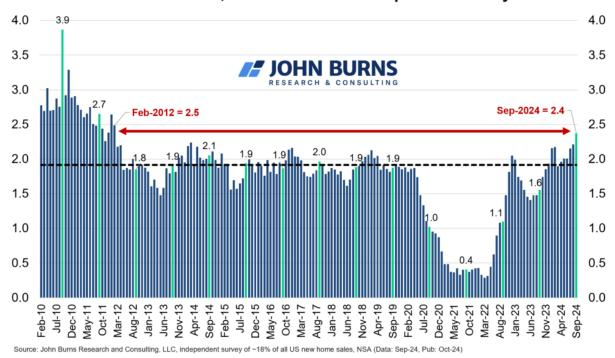
The graph below, courtesy of John Burns Research & Consulting, shows that the pandemic-related shortage of new homes for sale has ended. The ratio of homes per community is now above the pre-pandemic average and at levels last seen in 2012 when the housing market was still recovering from the financial crisis.

Mortgage rates above 6% are certainly part of the culprit. However, some of the high rate impact was offset by home builders offering buyers loans at reduced rates. The other issue facing homebuilders is that they shifted to more spec construction in 2021 and 2022. That model, which means you build before there is a buyer, works well with low supply. However, as builders have now found out, there are drawbacks when demand is weaker. The bottom line is that either mortgage rates fall and spark demand to reduce the number of finished new homes, or builders will be forced to lower prices to spark demand. Either point to margin pressure ahead for new home builders.

John Palacios Jr, Director of Research at John Burns, sums up his thoughts on builders in a recent WSJ article as follows:

?The playbook for home builders is going to have to slowly shift, at least from our perspective, from buydowns, buydowns, buydowns to OK?wait a second here,? he said. ?It?s going to be a tougher market.?

National: Number of Unsold, Finished New Homes per Community



Tweet of the Day



Insiders.

Corporate executives among S&P 500 firms have some of the least open market purchases in 13 years.



•••

?Want to achieve better long-term success in managing your portfolio? Here are our <u>15-trading</u> rules for managing market risks.?

Please <u>subscribe to the daily commentary</u> to receive these updates every morning before the opening bell.

If you found this blog useful, please send it to someone else, share it on social media, or contact us to set up a meeting.