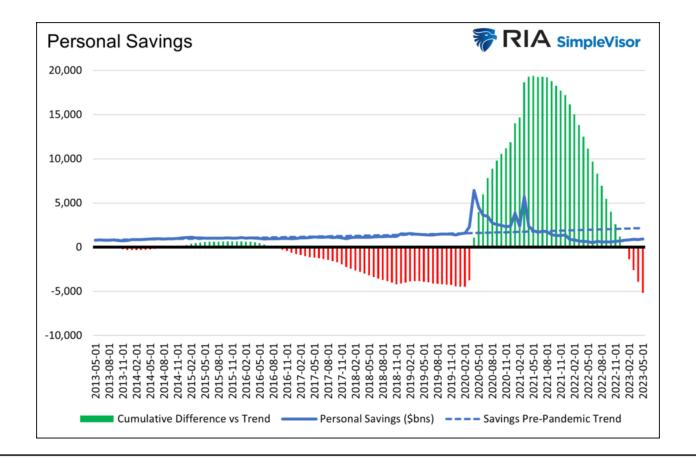


Retailers Are Struggling Hinting At Weakening Consumers

Retailers did well over the last few years as consumers were flush with savings. Reduced spending during the early parts of the pandemic, coupled with stimulus and other benefits from the government, led to abundant consumer savings and a spending surge. In Department Stores Are Maxed Out, the Wall Street Journal says the tide may be turning for retailers due to the diminishing consumer financial health. Before continuing, we remind you personal consumption accounts for two-thirds of economic activity. The article was published following dismal sales results from a handful of retailers. For instance, Macy's and Kohl's saw sales decline by 8.2% and 5%, respectively. Dicks Sporting Goods fell 24% last Tuesday after missing expectations and reducing future profit expectations. Footlocker fell 33% a day later on similar news.

The article warns further trouble lies ahead. Starting October 1, student loan payments resume. Additionally, consumers' "savings cushion has steadily thinned since peaking in 2021." The problem facing retailers is not just declining sales but credit card delinquencies, another troubling indicator of consumer financial wherewithal. Per the article: "Macy's said delinquencies on its credit card took a faster than expected turn for the worse last quarter, causing the company to increase its bad debt outlook." The article's takeaway is that excess consumption at many popular retailers, based on elevated consumer savings, is quickly ending. The article ends as follows: Unfortunately, this feels more like a worsening storm than a fleeting cloud. The graph below shows our estimate that excessive savings have already been depleted. As such, trouble at the retailers and other firms highly sensitive to personal consumption is unsurprising.



What To Watch Today

Economics

Time Event		Impact A	ctual Dev	B (Consensus	Previous	
	WEDNESDAY, AUGUST 30						
11:00 USD	MBA Mortgage Applications(Aug 25)		-	-	-	-4.2%	ŷ
12:15 USD	ADP Employment Change(Aug)		-	-	195K	324K	ŷ
12:30 USD	Core Personal Consumption Expenditures (QoQ)(Q2) PREL		-	-	3.8%	3.8%	Û
12:30 USD	Goods Trade Balance(Jul) PREL		-	-	-	\$-88.2B	Ċ
12:30 USD	Gross Domestic Product Annualized(Q2) PREL		-	-	2.4%	2.4%	ŷ
12:30 USD	Gross Domestic Product Price Index(Q2) PREL		-	-	2.2%	2.2%	ŷ
12:30 USD	Personal Consumption Expenditures Prices (QoQ)(Q2) PREL		-	-	2.6%	2.6%	ŷ
12:30 USD	Wholesale Inventories(Jul) PREL		-	-	-0.4%	-0.5%	ŷ
14:00 USD	Pending Home Sales (MoM)(Jul)		-	-	-0.6%	0.3%	ŷ
14:00 USD	Pending Home Sales (YoY)(Jul)		-	-	-	-15.6%	ŷ
14:30 USD	EIA Crude Oil Stocks Change(Aug 25)		-	-	-1.35M	-6.135M	ŷ

Earnings

Time	Symbol	Company Name	Market Cap ▼	Fiscal Quarter Ending	Consensus EPS* Forecast	# Of Ests	Last Year's Report Date	t Last Year's EPS*
3	CRM	Salesforce, Inc.	\$206,078,920,000	Jul/2023	\$1.33	17	8/24/2022	\$0.52
\	PUK	Prudential Public Limited Company	\$35,965,675,490	Jun/2023		1	N/A	N/A
*	CRWD	CrowdStrike Holdings, Inc.	\$34,150,715,362	Jul/2023	(\$0.01)	13	8/30/2022	(\$0.19)
φ	BF.A	Brown Forman Corporation	\$33,436,623,080	Jul/2023		1	N/A	\$0.52
<u></u>	BF.B	Brown Forman Corporation	\$32,808,817,774	Jul/2023	\$0.52	8	8/31/2022	\$0.52
٧	VEEV	Veeva Systems Inc.	\$31,081,828,541	Jul/2023	\$0.65	12	8/31/2022	\$0.56
ئ	C00	The Cooper Companies, Inc.	\$19,063,521,215	Jul/2023	\$3.35	9	8/31/2022	\$3.19
٧	CHWY	Chewy, Inc.	\$13,201,412,591	Jul/2023	(\$0.03)	1	8/30/2022	\$0.05
2)	OKTA	Okta, Inc.	\$11,709,407,959	Jul/2023	(\$0.71)	13	8/31/2022	(\$1.19)
٧	PSTG	Pure Storage, Inc.	\$11,388,434,777	Jul/2023	\$0	10	8/31/2022	\$0.05
٧	FIVE	Five Below, Inc.	\$9,945,779,020	Jul/2023	\$0.83	10	8/31/2022	\$0.74
Э	FRHC	Freedom Holding Corp.	\$5,872,254,170	Jun/2023		1	N/A	\$0.99
٧	GEF	Greif, Inc.	\$3,456,503,463	Jul/2023	\$1.56	3	8/31/2022	\$2.35
2)	GEF.B	Greif, Inc.	\$3,373,623,172	Jul/2023		1	N/A	\$2.35
<u></u>	PDCO	Patterson Companies, Inc.	\$3,312,301,200	Jul/2023	\$0.40	8	9/01/2022	\$0.32
٧	ALVO	Alvotech	\$2,556,047,000	Jun/2023	(\$0.14)	1	N/A	N/A
2)	VSCO	Victorias Secret & Co.	\$1,490,524,031	Jul/2023	\$0.27	6	8/24/2022	\$1.09
Э	KEN	Kenon Holdings Ltd.	\$1,365,572,600	Jun/2023		1	N/A	\$4.92
Э	NVX	NOVONIX Limited	\$1,314,652,140	Jun/2023	(\$0.06)	1	N/A	N/A
<u></u>	GOTU	Gaotu Techedu Inc.	\$906,447,084	Jun/2023		1	N/A	(\$0.03)

Market Trading Update

Bad news is good news again. Following a poor JOLTs number, a reversal in consumer confidence, and a decline in the Case-Shiller Home Price index, stocks rallied sharply. As noted yesterday, the market easily pushed through resistance at the 20- and 50-DMA and pushed our MACD "sell-signal" back to a "buy." With the market not oversold yet, such clears the way for a rally back to 4600. Traders can add to equity positions as needed, but longer-term investors should still use the rally to rebalance risk in portfolios as the outlook for next year remains cloudy.





The most important things you need to know about the markets. Subscribe today

Dallas Fed Comments

The Dallas Fed manufacturing survey improved slightly but points to continued economic contraction in the manufacturing sector in the Texas Fed region. Within the report are comments from survey respondents. Some of these are worth sharing as they paint a dismal picture of the manufacturing sector.

- High-interest rates are affecting industrial production like never before.
- Interest rates are killing our industry.
- This is the time to stop raising interest rates and give confidence to the industrial segments to plan for growth.
- Revenues in China are especially weak.
- For the first time in a long time, we are seeing customers reduce or cancel orders due to softening end-use demand. We expect this trend to continue over the next few months.
- Customer orders came to a sudden halt. The overall volume dropped 51 percent year over year.
- The phone is not ringing. Our sales team is working harder with less results. Projects are being postponed and perhaps even more telling, payments are increasingly protracted.
- Our industry is in a technical recession.
- We have been very fortunate to have a large job that has sustained us for most of the summer and will continue into September. Without this large job, we would have been stupid slow like a lot of our competitors are. There seems to be a softness in our industry right now, and because of that, we are worried about what six months from now looks like.

AMC - Yesterday's Meme Stock, Today's Dog

AMC stock was the market's darling during the speculative 2020-2021 boom in stock prices. During the period, investors used the term meme stocks to describe stocks like AMC, Bed Bath and Beyond, and others. Since then, most meme stocks have languished as investors grew uninterested in them, and the fundamentals are not or never were worthy of their high prices and expectations.

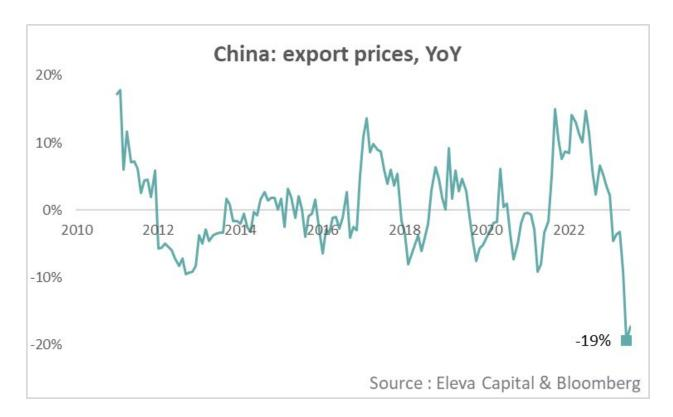
Bed Bath and Beyond filed for bankruptcy earlier this year, and judging by its stock price, AMC may not be far behind. AMC is now at its lowest level since its IPO in 2013, as shown below.

The takeaway is that speculation and liquidity can temporarily trump fundamentals, but over time, fundamentals determine destiny.



China Is Exporting Deflation

About 16% of U.S. imported goods come from China. As such, China's contribution to inflation is important. The graph below from Eleva Capital shows that China's export prices are down 19% over the last year. China's economic slowdown and deflationary export prices are a big deal for the global economy and U.S. inflation.

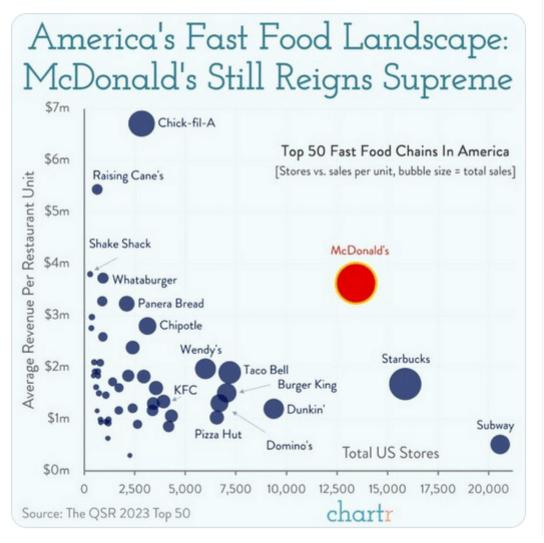


Tweet of the Day



But look at Chick-fil-A!

Close to \$7 million per outlet! ••



Please <u>subscribe to the daily commentary</u> to receive these updates every morning before the opening bell.

If you found this blog useful, please send it to someone else, share it on social media, or contact us to set up a meeting.