

Get Ready for Some Holiday Deals!

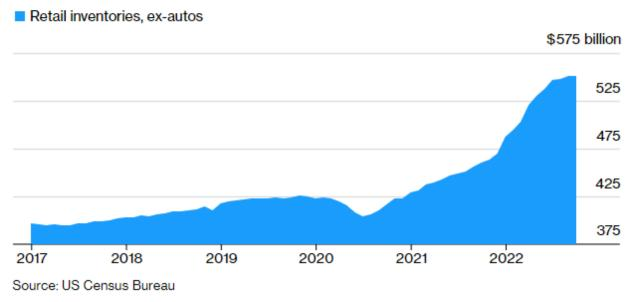
Remember the bullwhip effect? Retailers and wholesalers massively over-ordered merchandise following supply chain shocks just as the stimulus sugar high began waning. The missteps led to a severe inventory problem at several retailers, who warned of impacts on margins as they get ready to clean up mistakes.

The holiday season is quickly approaching, which means it?s time for retailers to buckle down on their inventory overhang. How so? Deals! And lots of them. Discounts may get competitive as retailers fight to move inventory, with discretionary incomes still being squeezed by inflation. Some could be in store for large losses as massive brands race to liquidate high-cost inventory in a demand-constrained environment. Per Bloomberg yesterday:

?Even just in the past three days, we?ve seen some of the biggest or most valuable brands in the world contact us for help with excess inventory,? Kaplan said. ?It?s a full tidal wave at this point. We need the customer to be spending, and until that happens, the product?s not going to move.?

US Retail Inventories Surge

Stockpiles at retailers exceed \$550 billion this year





The most important things you need to know about the markets. Subscribe today

What To Watch Today

Economy

- 7:00 a.m. ET: MBA Mortgage Applications, the week ended Nov. 4 (-0.8% prior)
- 10:00 a.m. ET: Wholesale Trade Sales, month-over-month, September (0.4% expected, 0.1% prior)
- 10:00 a.m. ET: **Wholesale Inventories**, month-over-month, September Final (0.8% expected, 0.8% prior)

Earnings

		Company	Actual		Estimate	Show only confirm	Surp	rise	Gu	idanc
,	нмс	Honda Motor Co., Ltd.	\$0.80	\$30.82 B	\$0.91	\$29.65 B -0.3%	-12	2.1%	+	0
,	MFC	Manulife Financial Co	5:00 PM ET	\$0.53	\$11.51 B	-9.3%	+	=	-	0
,	PFGC	Performance Food Gr	\$1.08	\$14,72 B	\$0.79	\$14.42 B 41.7%	36	7%		0
,	DHI	D.R. Horton, Inc.	\$4.67	\$9.64 B	\$5.06	\$10.18 B 18.9%	-7.	7%		0
,	UGP	Ultrapar Participaes	6:00 PM ET	-	-	-	+	=	-	0
,	CPNG	Coupang, Inc.	4:05 PM ET	(\$0.03)	\$5.15 B	10.9%	+	=	-	0
p	GGB	Gerdau S.A.	BMO	\$0.37	\$4.12 B	1.0%	+	=		0
,	RCI	Rogers Communicati	\$0.64	\$2.87 B	\$0.69	\$2.90 B -1.4%	-7	2%		0
,	TRP	TC Energy Corporation	\$0.82	\$2.91 B	\$0.75	\$2.69 B 13.2%	9.3			0
,	GIB	CGI Group Inc. Subor	\$1.20	\$2.49 B	\$1.18	\$2.51 B 4.2%	1.7			0
,	BRFS	Brf-Brasil Foods S.A.	5:30 PM ET	\$0.30	\$2.60 B		+	=		0
,	SPTN	SpartanNash Company	\$0.55	\$2.30 B	\$0.47	\$2.19 B 10.8%		0%	D	0
,		Eletrobrás	AMC	92.00 D	30.47	32.13 D 10.070	+	=	-	0
,	EBR			\$2.52 B	CO 45	\$2.47 B 40.7%	8.9		-5-1	0
	ICL	ICL Group Ltd	\$0.49	\$2.52 B	\$0.45					0
	HBI	HanesBrands Inc	\$0.29 4:25 PM ET	\$1.67 B	\$0.29 \$2.45 B	\$1.71 B -6.6% 39.7%	0.0	776	*	
	NGL	NGL Energy Partners		\$0.08			+		•	0
-	UHAL	AMERCO	4:15 PM ET	\$20.62	\$1.43 B	-3.8%	+	=	•	0
	JXN	Jackson Financial Inc.	4:15 PM ET	\$2.75	\$1.43 B		+	=	-	0
_	CPRI	Capri Holdings Limited	\$1.79	\$1.41 B	\$1.55	\$1.40 B 8.6%		.5%	[‡]	0
-	STE	STERIS Corp.	4:30 PM ET	\$2.00	\$1.22 B	1.9%	+	=	•	0
*	BHG	Bright Health Group	(\$0.35)	\$1.63 B	(\$0.40)	\$1.77 B 51.3%	1	5%	+	0
*	G	Genpact Limited	4:00 PM ET	\$0.70	\$1.08 B		+	=		0
,	WYNN	Wynn Resorts Itd	4:00 PM ET	(\$1.20)	\$852.25 M		+	=	•	0
*	ADV	Advantage Solutions,	4:05 PM ET	\$0.18	\$1.06 B	14.1%	+	=	*	0
p	HGV	Hilton Grand Vacation	\$1.24	\$1.12 B	\$0.75	\$906.05 M 20.3%	65.	3%		0
ř	TTEK	Tetra Tech Inc.	4:00 PM ET	\$1.17	\$714.20 M	-19.9%	+	=	2	0
r	SWX	Southwest Gas Corp.	(\$0.05)	\$1.13 B	\$0.36	\$1.09 B 26.7%	-11	3.9%		0
,	CLMT	Calumet Specialty Pr	\$0.59	\$1.17 B	\$0.46	\$1.08 B 33.2%	28	3%		0
,	KGC	Kinross Gold Corp.	5:00 PM ET	\$0.06	\$3.78 B	338.3%	+	=	4	0
,	JAZZ	Jazz Pharmaceutical	4:05 PM ET	\$4.35	\$939.88 M	12.1%	+	=	-	0
p	MIDD	Middleby Corp.	\$2.18	\$992.87 M	\$2.36	\$1.02 B 21.4%	-7.	6%		0
,	ENS	EnerSys	4:15 PM ET	\$1.09	\$889.95 M	12.5%	+	=	2	0
,	RXT	Rackspace Technolo	4:10 PM ET	\$0.09	\$773.42 M	1.4%	+	=		0
,	TGNA	TEGNA Inc.	\$0.65	\$803.11 M	\$0.72	\$843.00 M 6.2%	.9	7%		0
,	APP	AppLovin Corporation	4:05 PM ET	\$0.09	\$741.35 M	2.0%	+	=	21	0
,		Western Midstream P	BMO	\$0.80	\$821.83 M		+	=		0
,	WES	Nomad Foods Limited	\$0.52	\$765.60 M	\$0.44	\$720.58 M 8.3%		2%	C ²	0
,	NOMD								1	0
	www	Wolverine World Wid	\$0.48	\$691.40 M	\$0.57 \$436.65 M	\$715.64 M 8.6% -25.8%	-	.8%		
_	VZIO	VIZIO Holding Corp.	4:05 PM ET	\$0.01			+		•	0
	ATO	Atmos Energy Corp.	4:35 PM ET	\$0.45	\$563.26 M	-0.9%	+	=	•	0
	TTEC	TTEC Holdings, Inc.	4:05 PM ET	\$0.55	\$580.16 M	2.4%	+	=	•	0
-	RDFN	Redfin Corporation	4:00 PM ET	(\$0.85)	\$603.78 M		+	=	•	0
•	CANO	Cano Health, Inc.	4:40 PM ET	(\$0.04)	\$712.06 M	35.2%	+	=	•	0
•	SEAS	SeaWorld Entertainm	\$1.99	\$565.21 M	\$2.19	\$579.77 M 8.4%	1	1%		0
*	BGS	B&G Foods Inc.	4:05 PM ET	\$0.31	\$533.20 M	3.5%	+	=	-	0
•	RBLX	Roblox Corporation	(\$0.50)	\$517.71 M	(\$0.37)	\$694.88 M 1.6%	-35	5.1%		0
•	WEN	Wendy's International	\$0.24	\$532.57 M	\$0.23	\$542.23 M 13.3%	4.3	1%	T.	0
+	PAAS	Pan American Silver	6:30 PM ET	(\$0.06)	\$355.95 M	-22.7%	+	=		0
,	FOA	Finance of America C	(\$0.19)	\$71.10 M	(\$0.09)	\$224.45 M -84.4%	-11	1.1%		0
,	VET	Vermilion Energy Inc.	4:10 PM ET	\$1.63	\$2.87 B	571.0%	+	=		0
	DSKE	Daseke, Inc.	\$0.17	\$462.80 M	\$0.30	\$466.50 M 9.0%	-43	3.3%	T3	0
,	TAST	Carrols Restaurant G	(\$0.14)	\$443.96 M	(\$0.19)	\$441.29 M 5.3%		3%		0
,	FOR	Forestar Group Inc.	\$1.02	\$381.40 M	\$0.48	\$289.77 M -8.9%		2.5%		0
+	RNG	RingCentral, Inc.	4:00 PM ET	\$0.50	\$502.93 M	21.3%	+	=		0
,		Aveanna Healthcare	7:10 PM ET	\$0.04	\$446.78 M			=		0
,	AVAH									0
,	COHR	Coherent Inc.	\$0.72	\$1.34 B	\$0.68	\$1.35 B 243.39		200		
	LTH	Life Time Group Holdi	(\$0.07)	\$496.38 M	(\$0.09)	\$498.85 M 28.9%		2%	17	0
	WISH	ContextLogic Inc.	4:05 PM ET	(\$0.16)	\$119.04 M		+	=	•	0
	WD	Walker & Dunlop, Inc.	\$1.40	\$315.61 M	\$2.00	\$344.86 M -8.9%		0.0%		0
•	ALE	ALLETE, Inc.	\$0.59	\$388.30 M	\$0.69	\$353.18 M 12.4%		1.5%	=	0
-	GDOT	Green Dot Corporation	4:05 PM ET	\$0.21	\$326.52 M	-3.8%	+	=	-	0

Yesterday, stocks broke above the 50-dma resistance but failed at the downtrend line from the August peak. This morning stocks are set to open slightly lower but look to hold the 50-dma support at the open. With markets not overbought, there is reason to expect the current rally to continue, with the 100-dma being the initial objective. The CPI report tomorrow will likely decide the fate of this rally short term.



The Fed Giveth and the Fed Taketh Away

Capital markets activity surged throughout 2020 and 2021 as companies welcomed cheap debt and voracious investor risk-appetite. This was, of course, courtesy of the Fed?s response to the Pandemic. While we wait for rate hikes and QT to flow through to the real economy and CPI, let?s see how they are already impacting capital markets.

Skyrocketing financing costs and economic uncertainty have curbed capital markets activity to a trickle recently, according to the Wall Street Journal. Mergers and acquisitions activity fell 43% through September and October versus the same period last year. Even more alarming, IPO activity dropped 95% from last October as the Fed?s liquidity drain takes a toll on risk-appetite. October hasn?t seen this little activity since 2011- the hangover is kicking in now that the Fed is taking the punch bowl away. Get ready for a rough 2023 in investment banking.

?The new reality has crashed down on companies and their investors in a matter of months. Bankers and private-equity firms have gone from funding takeovers at lofty prices with ease to scrambling to raise debt at any price.?

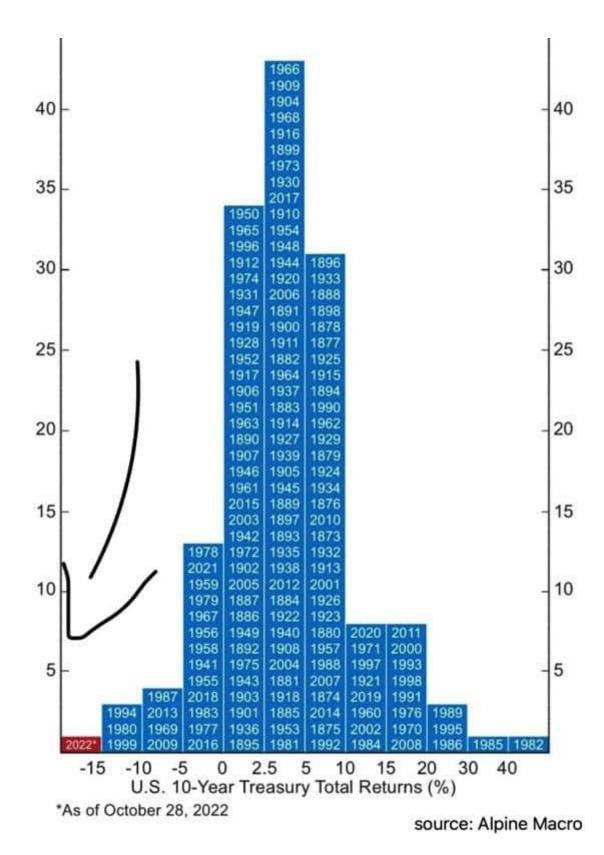
Capital-markets activity in October



Treasuries Got You Spooked? Consider This Chart

Treasury debt is traditionally a risk-off investment that offers protection through stock market downturns. This year has been quite different, however, with Treasuries seeing their worst year in over a century amidst a correction in stocks. The chart below, courtesy of Michael Venuto, plots annual total return of the 10-Year Treasury note going back to the late 19th century.

Every time the total return was less than -5% in a year, the subsequent year provided a positive total return. In many cases, investors were rewarded with a relatively large total return in the next year. This chart isn?t to suggest you should go put your entire portfolio in long-term Treasuries, but to show that based on historical returns, the risk-reward dynamics look quite favorable after a year like we?ve experienced. For those risk-averse investors who might be second-guessing whether Treasuries have a place in their portfolio after this year, to shy away now could be costly.



Liquidity Crunch in Crypto Land

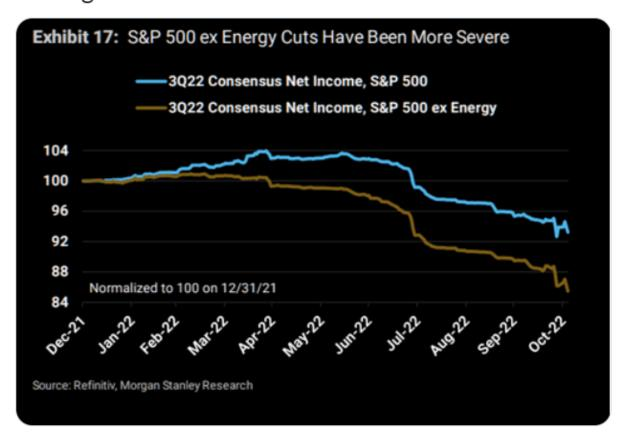
Speaking of ?the Fed taketh away?, yesterday cryptocurrency exchange Binance entered a non-binding agreement to acquire a rival exchange, FTX. It appears to be coming from a place of necessity rather than opportunity. With that said, get ready for some volatility in crypto land. The CEO of Binance, Changpeng Zhao, tweeted yesterday:

?This afternoon, FTX asked for our help. There is a significant liquidity crunch. To protect users, we signed a non-binding LOI, intending to fully acquire http://FTX.com and help cover the liquidity crunch. We will be conducting a full DD in the coming days.?

Tweet of the Day



If it wasn't for #energy, the #earnings decline would be much greater.



5:57 AM · Nov 8, 2022 · Twitter Web App

Please <u>subscribe to the daily commentary</u> to receive these updates every morning before the opening bell.

If you found this blog useful, please send it to someone else, share it on social media, or contact us to set up a meeting.